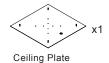


GATEWAY SUSPENDED CEILING MOUNTING KIT Installation Guide















1/4" x 3" Eye Lag Screws

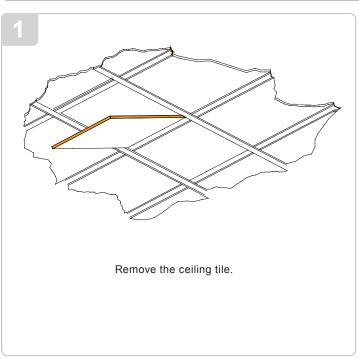
M6 x 2.4 Eye Lag Anchors

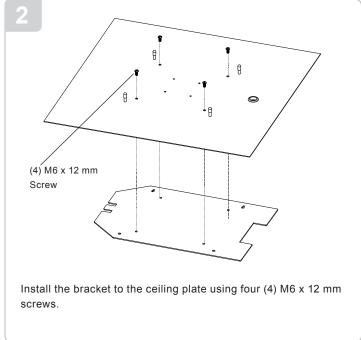
Cable Wires

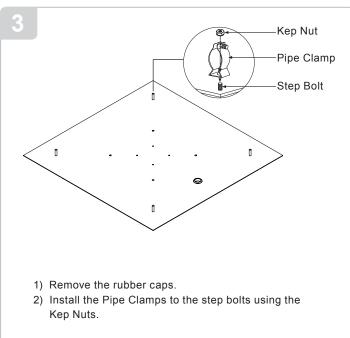
Quick Lock Device

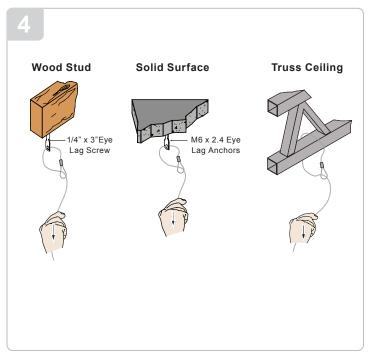
Pipe Clamps

M6 x 12 mm Screws





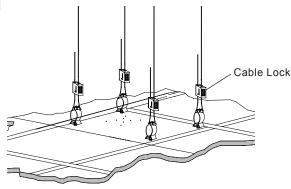




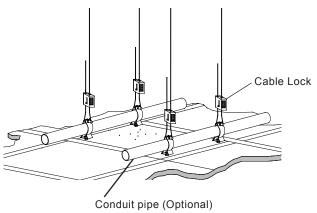
IPJ-A680-000

Installation Guide

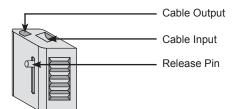
5





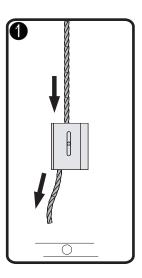


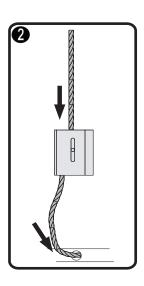
Run the Cable Wires through the Pipe Clamps.

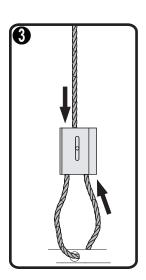


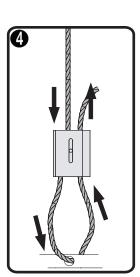
Feed the cable wires into the Quick Lock (see directional input arrows). To release the cable wires, slide the release pin to disengage.

Please follow the steps below in numerical order 1, 2, 3, and 4) to correctly install the Quick Lock Cable Kit.









IPJ-A680-000

Installation Guide



Install xArray in bracket once bracket and ceiling plate are properly installed in drop ceiling.

Attach xArray to bracket after ceiling plate has been installed.

For additional information go to Support.impinj.com

Copyright © 2016, Impinj, Inc. All rights reserved.

Impinj gives no representation or warranty, express or implied, for the accuracy or reliability of information in this document. Impinj reserves the right to change its products and services and this information at any time without notice.

EXCEPT AS PROVIDED IN IMPINJ'S TERMS AND CONDITIONS OF SALE (OR AS OTHERWISE AGREED IN A VALID WRITTEN INDIVIDUAL AGREEMENT WITH IMPINJ), IMPINJ ASSUMES NO LIABILITY WHATSOEVER AND IMPINJ DISCLAIMS ANY EXPRESS OR IMPLIED WARRANTY RELATED TO THE SALE AND/OR USE OF IMPINJ PRODUCTS, INCLUDING LIABILITY OR WARRANTIES RELATING TO FITNESS FOR A PARTICULAR PURPOSE, MERCHANTABILITY OR INFRINGEMENT.

NO LICENSE, EXPRESS OR IMPLIED, BY ESTOPPEL OR OTHERWISE, TO ANY PATENT, COPYRIGHT, MASKWORK RIGHT, OR OTHER INTELLECTUAL PROPERTY RIGHT IS GRANTED BY THIS DOCUMENT.

Impinj assumes no liability for applications assistance or customer product design. Customers should implement adequate design and operating safeguards to minimize risks.

Impinj products are not designed, warranted or authorized for use in any product or application where a malfunction may reasonably be expected to cause personal injury or death, or property or environmental damage ("hazardous uses"), including but not limited to military applications; life-support systems; aircraft control, navigation or communication; air-traffic management; or in the design, construction, operation, or maintenance of a nuclear facility. Customers must indemnify Impinj against any damages arising out of the use of Impinj products in any hazardous uses.

Trademarks

Impinj, Monza, Speedway, xArray are trademarks or registered trademarks of Impinj, Inc. All other product or service names are trademarks of their respective companies. For a complete list of Impinj Trademarks visit: www.impinj.com/trademarks.

Patents

The products referenced in this document may be covered by one or more U.S. patents. See www.impinj.com/patents for details.